NT510 Update Guide

Delicately developed by the most distinguished experts in this industry, Foxwell NT510 is a low-cost handheld scan tool that delivers OE-level diagnosis on all the electronic systems for a single car manufacturer. It does not only include basic functions such as read/erase code, live date, but also it's capable of advanced functions such as actuation, adaptation coding and programming- ideal for specialist, garages and car enthusiasts. Available makes are: Acura, Alfa Romeo, Abarth, Audi, Australian Ford, BMW, Chrysler, Fiat, GM, Honda, Hyundai, Holden, Jaguar, KIA, Lancia, Lexus, Land Rover, Maserati, MINI, Toyota, Opel, Rolla-Royce, Scion, Seat, Skoda, Vauxhall, VW and more.

Part No.	Software Included
MT510 AU Ford	AU Ford
MT510 BMW	BMW,MINI,Rolls-royce
MT510 Chrysler	Chrysler
MT510 FIAT	Fiat, Alfa, Abarth, Lancia, Maserati
MT510 GM	GM
🗹 NT510 Honda	Honda, Acura
🗹 NT510 Hyundai	Hyundai, KIA
MT510 Holden	Holden
MT510 Land Rover	Land Rover, Jaguar
MT510 Opel	Opel, Vauxhall
🗹 NT510 Toyota	Toyota, Lexus, Sicon
MT510 VAG	VW, Audi, Seat, Skoda

The scanner is shipped with one free software and can cover up to five vehicle makes. More software can be

added anytime at extra cost.

To update your scanner, please follow the three steps as below:

Step1: Obtain an FOXWELL ID.

Step2: Register the product with the product serial number and product password.

Step3: Update the product by the update application FoxScanner.

For step 1 and 2, please refer to Foxscanner update guide or click the link below. Step 1: http://www.foxwelltech.com/support/item-216.html Step 2: http://www.foxwelltech.com/support/item-217.html

1 Update the Scanner

To update scanner, you need the following tools:

- The scan tool
- PC application FoxScanner
- PC or laptop with USB ports and Internet explorer
- Internet service
- TF card reader

To be able to use update tool, PC or laptop must meet the following minimum requirements:

- Operation System: Win98/NT, Win ME, Win2000, Win XP, VISTA, Windows 7, Windows 8 and Windows 10.
- CPU: Intel PIII or better
- RAM: 64MB or better
- Hard Disk Space: 30MB or better
- Display: 800*600 pixel, 16 byte true color display or better
- Internet Explorer 4.0 or newer

NOTE

Before updating, please make sure your network works correctly.

Before updating, please make sure you have already created a Foxwell ID.

To update your scanner:

1. There are two ways to download the update PC application.

a. Visit our site www.foxwelltech.com and go the **Product** page. Find your product model and click it to view the product profile. Select **Download** tab to download the PC application file.



Figure 1-01 Sample FoxScanner Download Screen

b. Log in at www.foxwelltech.com , go to your **Member Center** and select **Registered Product**. Click **Software Details**. You will find the link right on the top of the softwares.

ck <mark>here</mark> to dow	nload the update	client and start the up	ograde.		
Software	Version	Release Date	Language	Status	Action
ABARTH	V6.00 -	18/09/2014	EN -	Updateable	Upgrade Log
ACURA	V5.20 -	19/12/2014	EN -	Updateable	Upgrade Log
ALFA	V6.00 -	18/09/2014	EN -	Updateable	Upgrade Log
AUDI	V5.20 -	06/08/2014	EN -	Updateable	Upgrade Log
BENTLEY	V5.20 •	06/08/2014	EN -	Updateable	Upgrade Log
BENZ	V6.00 ·	06/08/2014	EN -	Updateable	Upgrade Log
BMW	V6.10 ·	04/01/2015	EN -	Updateable	Upgrade Log
BUGATTI	V5.20 -	06/08/2014	EN -	Updateable	Upgrade Log
CHRYSLER	V5.20 ·	06/08/2014	EN -	Updateable	Upgrade Log

Figure 1-02 Sample FoxScanner Download Screen

2. Unzip the application file. Follow instructions on computer screen to install the application and driver.



Figure 1-03 Sample FoxScanner installation Screen

- 3. Double click the desktop icon to launch the application.
 4. Remove the TF card from the scanner, put it into the card reader and plug the reader into the computer. The TF card is on the left side of scanner.



Figure 1-04 NT510 TF card location

5. Log in with your Foxwell ID and password.

FoxScanner V4.40			-	×
	Stay signed in Sign in	Forget password Register Off line mode >>>		

Figure 1-05 Sample Sign in FoxScanner Screen

6. Foxscanner will automatically recognize the serial number and display all available applications, please read it carefully before update. Please note that you are allowed to select and install any one of the vehicle software from the available update list free of charge and in future you are allowed to install updates of the selected brand only. In case you want to install any other vehicle software, please contact us or sign in your member center to place an order of buying extra software.

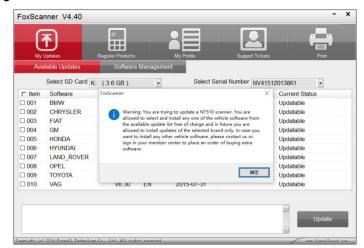


Figure 1-06 Sample FoxScanner Screen

NOTE If you've formatted the TF card, please select your serial number first and all available updates will display.

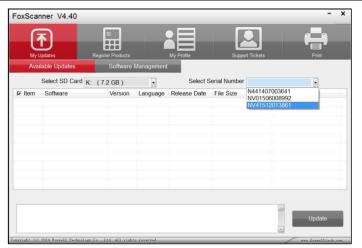


Figure 1-07 Sample Serial number selection Screen

7. Click the check box(es) in front of the software you wish to update and then click the Update button to download.

	ible Updates	Software	Management				
S	Select SD Card K:	(3.6 GB)		Select S	erial Number	NV41512013861	
□ Item	Software	Version	Language	Release Date	File Size	Current Stat	tus
001	BMW	V7.10	EN	2015-11-02		Updatable	
002	CHRYSLER	V6.10	EN	2015-07-31		Updatable	
003	FIAT	V7.10	EN	2015-11-17		Updatable	
004	GM	V5.30	EN	2015-07-31		Updatable	
005	HONDA	V5.30	EN	2015-11-02		Updatable	
006	HYUNDAI	V6.00	EN	2015-11-12		Updatable	
007	LAND_ROVER	V6.01	EN	2015-12-02		Updatable	
008	OPEL	V6.02	EN	2015-07-31		Updatable	
009	TOYOTA	V5.20	EN	2015-07-31		Updatable	
010	VAG	V6.30	EN	2015-07-31		Updatable	

Figure 1-08 Sample Update Check Screen

NOTE

Please select the software you want to update, as you can ONLY have access to the update of this brand in the future once it's been selected initially. To access other brand application, you have to pay to access, Please refer to Section 4 for buying extra software.

8. When **Update** button is clicked, it begins to download. And you can check the **Current Status**. If the Current Status shows Downloading, please do not close the update application. Please do not close Foxscanner until it shows Update Done.

	Updates Re ilable Updates	gister Products Software	Management	My Profile	Support Tick	ets Print
	Select SD Card	7.2 GB)		Select S	erial Number NV0	11506008992
□ Item	Software	Version	Language	Release Date	File Size	Current Status
001	HONDA	V5.30	EN	2015-11-02		Downloading
002	OS-SOFTWARE	V6.00	EN	2015-10-27		Updatable

Figure 1-09 Sample Updating Screen

9. Please click Software Management to review all the updated software.

	ates Register F	Ħ	My Profile Support Tickets Print
		oftware Manageme	
Item	Software	Version	Language
001	OS-SOFTWARE	V6.00	
002	OBDII	V6.20	EN PT PL CN ES DE FR
003	LandRover	V6.00	EN

Figure 1-10 Sample Software Management Screen

NOTE

If "Update Failed" dialog comes up, it indicates that the software updates failed. Please check the network connection or TF card. If the problem still exists, please contact support@foxwelltech.com or your local dealer for assistance.

10. To uninstall some software, please select them and click the Uninstall button.

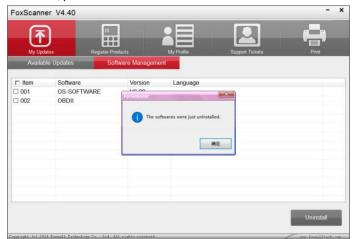


Figure 1-11 Sample Software Uninstallation Screen

2 Buy Extra Software

NT510 is shipped with one free software and can cover up to five vehicle makes. More software can be added anytime at extra cost. You can contact the reseller or following the steps below to buy extra software.

To buy extra software:

Log in at our website www.foxwelltech.com and go to your Member Center, click Registered Products.

FOXWELL Produ	uct Support News-Center Abou	t Us Contact Us Me	nber Center Logout 💮 Shoppin	ng Cart
My Products	Member Center			DR
III Registered Products				
II New Registration	Dear ygq7812088@163.com , Weld IP of Last Login : 58.61.71.39		gin : 58.61.71.39	
My Message	Register Date : 20:51:12 07/02/2015	Date of Last	Login : 20.51:12 07/02/2015	
III Update News	Account Overview			
III Support Tickets		-		
My Orders	Open Orders : 6Pieces	(E) up	date News : SOPleces	
IE All Orders	Update News			
My Profile				
E Personal Information	1 Product: NT644	Number: 3	Available Updates:Detail	
III Reset Password	Serial Number N441503007040	Registration Date 14:09:10 16/04/2015	Expiration Date 14:09:10 16/10/2016	
		09:49:31 15/06/2015	09:49:31 15/12/2016	
	NA41309000011			
	N441502006511	09:23:40 10/11/2015	09:23:40 10/05/2017	

Figure 2-01 Sample Member Center Screen

2. Find the NT510 serial number and click the **Software Details**, you will see all software already installed on this scanner and all software available to buy.

FOXWELL Produc						💮 Shopping Cart	
My Products	Software Det	ailsNV4151	2013861			Back Back To Menu	
III Registered Products							
i≣ New Registration	Click here to downlo Software	ed the update client Version	end start the upgrade. Release Date	Language	Status	Action	
My Message	BMW	V7.10 *	02/11/2015	EN 💌	Latest	Upgrade Log	
III Update News	CHRYSLER	V6.40 ¥	30/11/2015	EN ¥	Latest	Upgrade Log	
III Support Tickets	EPB	V7.10 *	01/07/2015	EN 🔻	Add To Cart	Upgrade Log	
My Orders	FIAT	V7.10 ¥	17/11/2015	EN V	Add To Cart	Upgrade Log	
IE All Orders	GM	V5.30 ¥	31/07/2015	EN ¥	Latest	Upgrade Log	
My Profile	HONDA	V5.30 ¥	02/11/2015	EN ¥	Add To Cart	Upgrade Log	
III Personal Information	HYUNDAI	V6.00 *	12/11/2015	EN ¥	Add To Cart	Upgrade Log	
Reset Password	LAND ROVER	V6.01 *	02/12/2015	EN V	Add To Cart	Upgrade Log	

Figure 2-02 Sample Software Details Screen

- 3. Select the software you need and click Add To Cart button.
- 4. Click the Shopping Cart at the top right of the website to go to the Shopping Cart Page.

	IXWELL Product Supp	oort News Center			Member Center		Shopping Cart	
My s	Shopping Cart							
	1 Add to cart		2 Review	v Örder	3	Confirm and Pay for	Order	
	Product			Quantity	/ Price	Subtotal	Action	
	NT510BMW-NV41512013 NT510BMW-NV41512013			1	\$90.00 \$90.00	\$ 90.00	Delete	
	N1510BMW-NV41512013	301-F041		Total Number of		\$ 90.00 Total Amount : \$	Delete	
					Continue Sho		eed to Checkout	. 1
						- The second second		-

Figure 2-03 Sample Shopping Cart Screen

5. You can manage your shopping cart by clicking **Delete** to delete the software that you don't need or click **Continue Shopping** to go back to Member Center page to add software. If you have finished shopping, please click Proceed to Checkout and follow the on-screen guide to go to the payment page.

ary	
Amount	Pay with my PayPal account Log in to your account to complete the purchase PayPal
\$75.00	Pay with a debit or credit card, or PayPal Credit (Optional) Join PayPal for faster future checkout
\$75.00	Country United States
\$150.00	Debit or Credit Card Prepaid Gift Card Special Offer
tal \$150.00 USD	Debit or Credit card number
	Payment types VISA 🔤 📴
	Expiration date mm yy 🗘
	csc
	\$150.00

Figure 2-04 Sample Payment Screen

When the payment is made successfully, the software would be listed in the available updates list of Foxscanner and you are able to update it.

Ava	ilable Updates	Software	Management				
	Select SD Card K: (3.4 GB)		Select S	erial Number	NV41512013861	
Item	Software	Version	Language	Release Date	File Size	Current Stal	tus
001	FIAT	V7.10	EN	2015-11-17		Updatable	
2 002	LAND_ROVER	V6.01	EN	2015-12-02		Updatable	

Figure 2-05 Sample Foxscanner Available updates Screen